

Cascadable Amplifier 50 to 500 MHz

Rev. V4

Features

- SYMMETRICAL CLIPPING: GOOD EVEN-ORDER SUPPRESSION
- HIGH GAIN: 13 dB (TYP.)
- LOW VSWR: < 1.5:1 (TYP.)
- FAST PULSE RECOVERY TIME: < 50 NSEC (TYP.)

Description


The AL7 limiting amplifier is a discrete hybrid design, which uses thin film manufacturing processes for accurate performance and high reliability.

This design uses a Schottky diode limiter circuit at the output, and a single stage bipolar transistor feedback amplifier at the output. An RF choke is used for DC power supply decoupling. Both TO-8 and Surface Mount packages are hermetically sealed, and MIL-STD-883 environmental screening is available.

Ordering Information

<u> </u>		
Part Number	Package	
AL7	TO-8	
SMAL7	Surface Mount	
CAL7 **	SMA Connectorized	

Product Image



Electrical Specifications: $Z_0 = 50\Omega$, $V_{CC} = +15 V_{DC}$

Dovemeter	Units	Unito	Typical	Guaranteed	
Parameter		25°C	0° to 50°C	-54º to +85ºC*	
Frequency	MHz	20-550	50-500	50-500	
Small Signal Gain (min)	dB	13.0	12.0	11.0	
Gain Flatness (max)	dB	±0.2	±0.5	±0.7	
Noise Figure (max) 50-300 MHz 300-500 MHz	dB dB	5.0 5.5	6.0 6.5	6.5 7.0	
Power Output @ 1 dB comp. (min)	dBm	-1.5	-5.0	-7.0	
Output Limiting Level (max) Pin = +10 dBm	dBm	+0.5	+1.5	+2.5	
VSWR Input / Output (max)		1.1:1/<1.5:1	1.7:1/ 2.0:1	1.8:1 / 2.1:1	
DC Current @ 15 Volts (max)	mA	54	60	62	

Absolute Maximum Ratings

Parameter	Absolute Maximum			
Storage Temperature	-62°C to +125°C			
Case Temperature	+125°C			
DC Voltage	+17 V			
Continuous Input Power	+13 dBm			
Short Term Input power (1 minute max.)	50 mW			
Peak Power (3 µsec max.)	0.5 W			
"S" Series Burn-In Temperature (case)	125°C			

Thermal Data: $V_{CC} = +15 V_{DC}$

Parameter	Rating
Thermal Resistance θ_{jc}	45°C/W
Transistor Power Dissipation P _d	0.560 W
Junction Temperature Rise Above Case T _{jc}	25.2°C

^{*} Over temperature performance limits for part number CAL7, guaranteed from 0°C to +50°C only.

•

^{**} The connectorized version is not RoHs compliant.

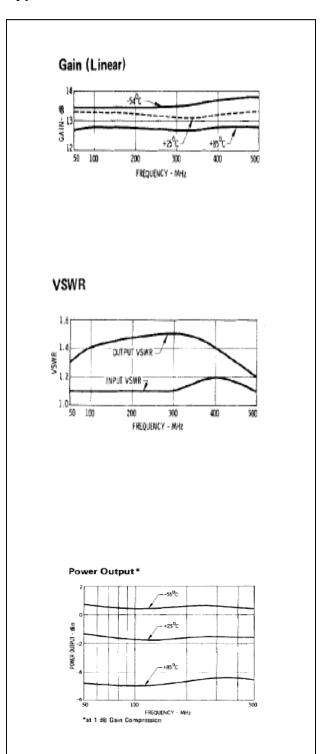
[•] India Tel: +91.80.4155721 • C

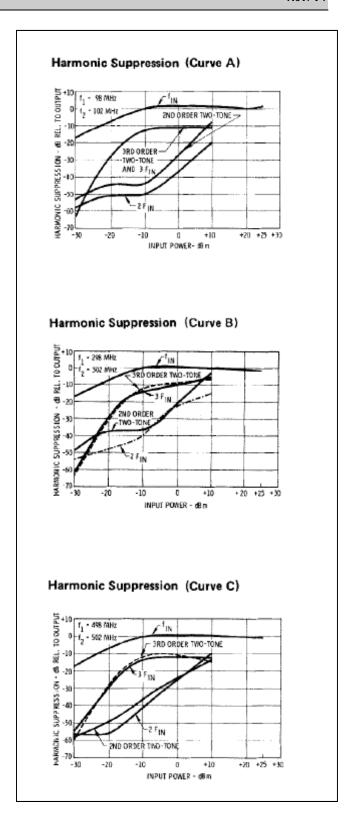


Cascadable Amplifier 50 to 500 MHz

Rev. V4

Typical Performance Curves at +25°C



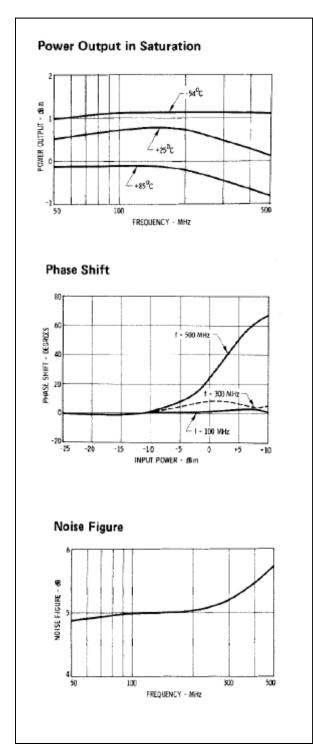




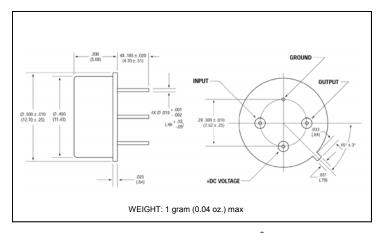
Cascadable Amplifier 50 to 500 MHz

Rev. V4

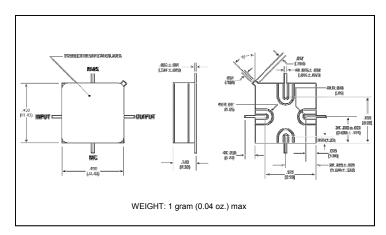
Typical Performance Curves at +25°C



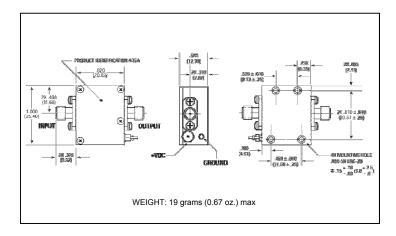
Outline Drawing: TO-8 *



Outline Drawing: Surface Mount *



Outline Drawing: SMA Connectorized *



* Dimensions are inches (millimeters) ±0.015 (0.38) unless otherwise specified.